Race Port EM - Blow Off Valve



Engineered to WIN



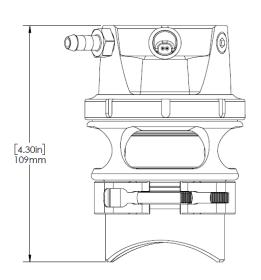
The RacePort EM is a High Flowing Valve capable of supporting over 2500HP with built in solenoid for advanced control strategies and OE level vehicle integration, where electronic diverter valves are fitted. The RacePort EM (electro-mechanical) is a motorsport quality, high flowing diaphragm operated valve, with modern vehicle technology and motorsport smarts, in mind.

The RacePort EM is a combination of decades of experience with the market leading RacePort 50mm Valve with our Multiple Award Winning and Patented EM (Electro-Mechanical) technology. The RacePort architecture provide market leading flow and reliability with a diaphragm operated valve which has proven to be the most responsive and capable valve of it's kind of the market. Add to this the Multiple Award Winning and patent EM (electro-mechanical) technology which provides seamless electronic integration, you have a motorsport proven solution with genuinely hi end and hi-tech credentials.

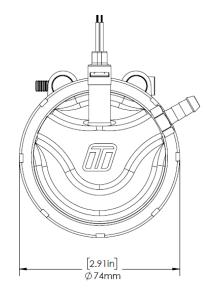
Mechanical Data Material Data

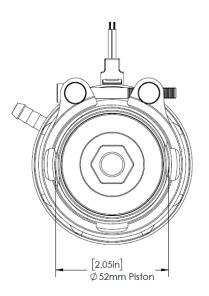
BOV RacePort EM GenV Sleeper

	Waterial Bata		
52mm (2.04in) 214g 220 psi / 1520 kPa / 15 bar >500 k cycles @ 180ºC ambient 1.6:1 18 inHg (26inHg Combined) 4 inHg	Beryllium (Be) Main body Valve Inlet Elastomers Diaphragm Springs	0% 6262 T6 anodised Al. 6262 T6 6262 T6 Viton Proprietary MILSPEC 17-7PH	
Inlet: 2x 1/8" NPT	Order Data	Refer to catalogue for accessories	
	TS-0204-1141 TS-0204-1142	BOV RacePort EM Female GenV Blue BOV RacePort EM Female GenV Black	
-30ºC 200ºC	TS-0204-1143 TS-0204-1144 TS-0204-1145	BOV RacePort EM Female GenV Purple BOV RacePort EM Female GenV Red BOV RacePort EM Female GenV Sleeper	
Refer to catalogue for accessories	TS-0204-1405	BOV RacePort EM Plumback GenV Sleeper	
BOV Raceport EM GenV Blue BOV RacePort EM GenV Black BOV RacePort EM GenV Purple BOV RacePort EM GenV Red	TS-0204-1425 TS-0304-1101 TS-0304-1102	BOV RacePort EM Plumback Female GenV Sleeper BOV Controller RacePort EM Blue BOV Controller RacePort EM Black	
	214g 220 psi / 1520 kPa / 15 bar >500 k cycles @ 180°C ambient 1.6:1 18 inHg (26inHg Combined) 4 inHg Inlet: 2x 1/8" NPT -30°C 200°C Refer to catalogue for accessories BOV Raceport EM GenV Blue BOV RacePort EM GenV Purple	52mm (2.04in) 214g	



TS-0204-1135



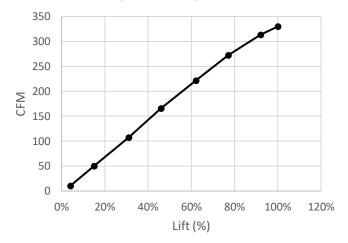


Weld Flange

Suits 76.2mm/3" OD

Max Flow

 $330CFM/9.34m3/min\ @1psidP\ *VTA\ only.$



Included in the Box

Blow Off Valve
Inlet V-Band
Aluminium weld flange
Sticker
Instruction card

Spring Chart

	Location	Inner	Inner	Outer	Outer	Outer
	Colour	Pink	Orange	Purple	Green	Blue
	Part #	TS-0203-3002	TS-0204-2105	TS-0204-2104**	TS-0204-3105	TS-0204-3102
	Vacuum	4 InHg	7 InHg	9 InHg	15 InHg	18 InHg
	0-4 InHg	•				
шn	4-8 InHg		•			
Manifold Vacuum	6-10 InHg			•		
fold	10-14 InHg	•		•		
Mani	11-15 InHg				•	
	14-18 InHg					•
	15-19 InHg	•			•	
	18-22 InHg	•				•
	19-23 InHg		•		•	
	22-26 InHg		•			•
				1		

^{**} Purple TS-0204-2104 only available in the spring kit